









WELCOME

BRIEFING STANDING START



























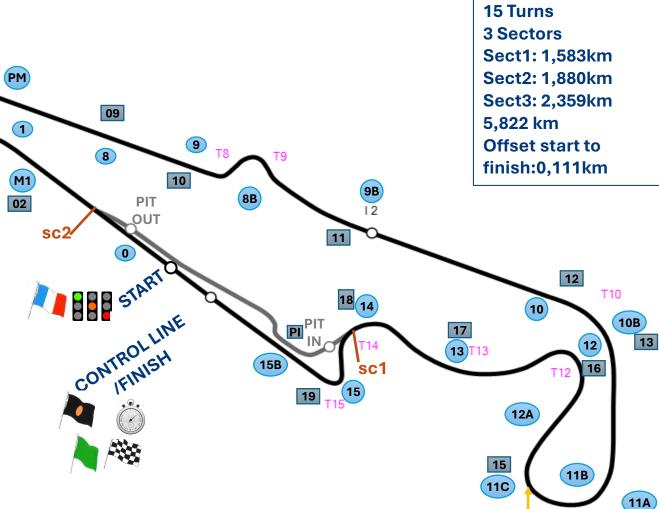


TRACK MAP















06

| 1 | **05**|

T5 5

⁶ (6)

3 04

2B

03







08

T2 2







SC LIGHTS OFF/ GRID FORMATION










14



PIT LANE







SAFETY CAR LINE 2

PIT OUT 60 KM/H END **RED FLAG LINE**

START LINE

CONTROL FINISH LINE

PIT IN 60 KM/H

SAFETY CAR LINE 1

PIT IN AT :5,454 km

PIT OUT AT: 0,279km

OFFSET FINISH LINE TO

START LINE: 111 Meters

PIT IN TO PIT OUT:



















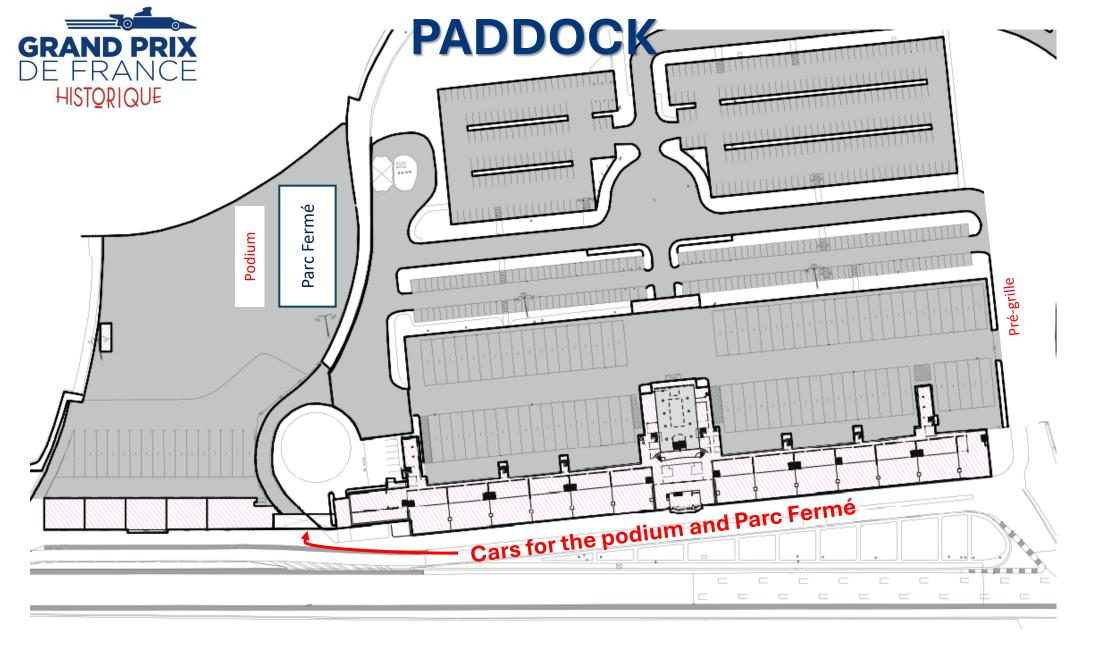








































PIT EXIT LIGHT REPEATER































PIT EXIT



END OF THE SPEED LIMIT AT THE LINE & BOARD

PAY ATTENTION TO THE LIGHT AND **RESPECT IT!**





























PIT EXIT



YELLOW ARROW FLASHING TO ADVISE CARS IN THE STRAIGHT LINE OF CARS LEAVING THE PIT






























PIT EXIT WHITE LINE

RESPECT THE WHITE LINE UNTIL THE END & THE SC 2 LINE

































ESCAPE ROAD AT T1




































TRACK LIMITS





BOLLARDS TO ENFORCE TRACK EDGES T2-T7-T8

WHITE STRIPES ARE NOT CONSIDERED TO BE RACING ROADS



























ESCAPE ROAD T3 T4/T5



KEEP LEFT





























SAFETY TRACK OPENINGS IN ORANGE

SAFETY



TRACK LIGHT PANEL

MARSHAL POST

EXTINGUISHERS































PIT ENTRY T14



KEEP YOUR RIGHT AT T13 EXIT





























PIT LANE SPEED LIMIT
































PITLANE'S TIMING LINE

Pit out























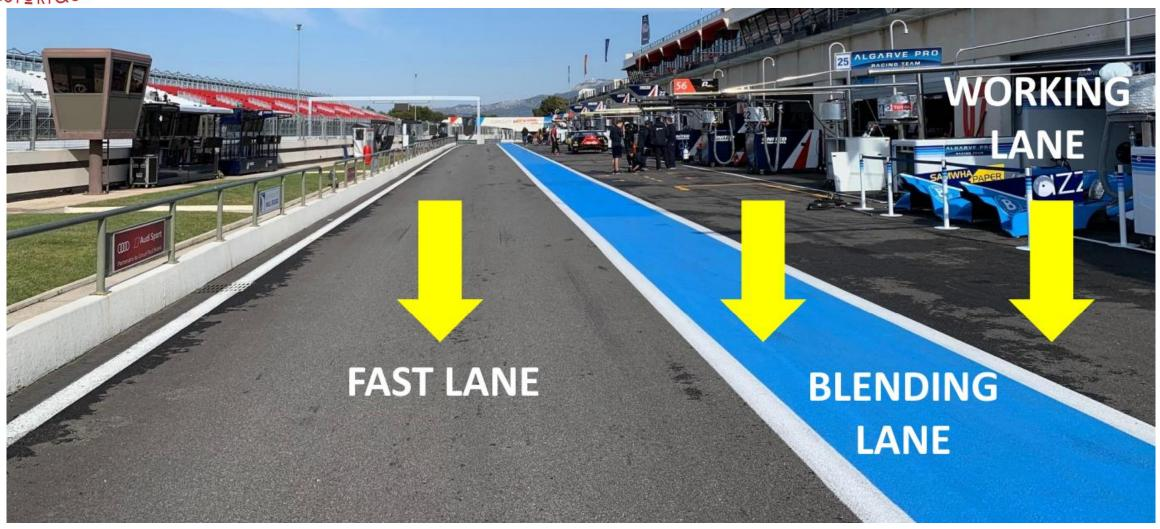








WORK IN THE PIT LANE































STOP AND GO AREA







































STARTING PROCEDURE































STARTING PROCEDURE

STANDING START LIGHTENED PROCEDURE pole position


AT THE END OF THE START PROCEDURE

H= Green flag start of the formation lap

- Formation lap behind Pace Car
- Stop warming up your tyres
- Pace Car return into the pitlane

VOITURES REJOIGNENT LEUR PLACE SSUR LA GRILLE

False start = Drive Through

























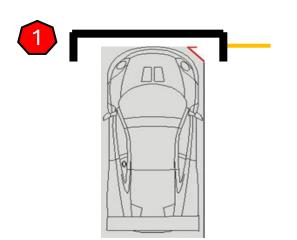


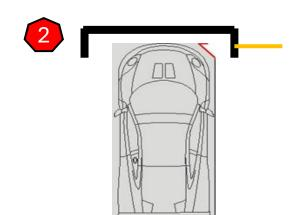




STARTING GRID 2X2

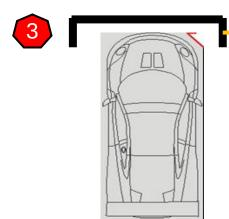
POLE

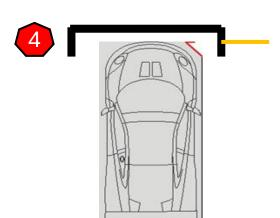




IF YOU STOP DURING THE FORMATION LAP = START AT THE END OF THE GRID

Position marker


































START LIGHT GANTRY




LIGHTS ON 1BY1



ALL OFF = START

EXTRA FORMATION LAP

































RACE DIRECTOR SIGNALLING AREA RHD CONTROL LINE /FINISH LINE/ SC RESTART LINE















DRIVE THROUGH

STOP&GO





























START GANTRY RD SIGNALS REPEATER













DRIVE THROUGH

STOP&GO



T PAUL RICARD











CIRCUIT PA

















PENALTIES TRACK LIMITS

QUALIFY SESSION:

1^{ère} fois: Time's lap canceled

2^{ème} fois: Time's lap canceled + warning flag

3^{ème} fois: Time's lap canceled and best Time's lap of the

session

RACE:

1^{ère} fois: Warning flag

2^{ème} fois: + 5 sec on ranking

3^{ème} fois: +10 sec on ranking

4^{ème} fois: + 15 sec on ranking

5^{ème} fois: Drive Through

Overtaking on track limit: Drive Through





































SAFETY PROCEDURE























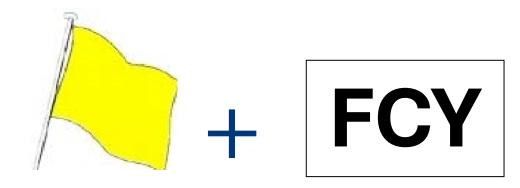






FULL COURSE YELLOW PROCEDURE

ONLY DURING QUALIFYING SESSION



SLOW DOWN, OVERTAKING IS NOT ALLOWED (max 80km/h) BE CAREFUL ABOUT HAZARD ON TRACK, MARSHALS ...





























RED FLAG PROCEDURE



- FREE PRACTICE & QUALIFYING SESSION: Time suspended, all cars must slow down, overtaking is forbidden, be careful about hazard on track, return to the pit lane. If it's possible, the session will be resume at green light at pit exit for the rest of the time.
- RACES: Time suspended, all cars must slow down, overtaking is forbidden, be careful about hazard on track, return to the pit lane AND stay in the fast lane. Follow Marshal's instructions. The race will be resume under a safety car procedure

























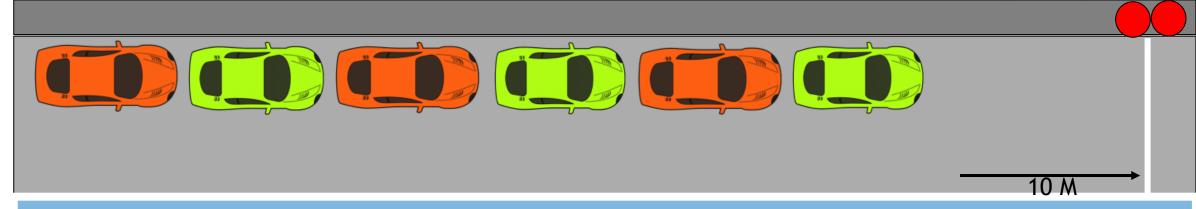




RED FLAG LINE IN THE PIT LANE



lights at pit exit



box

box





















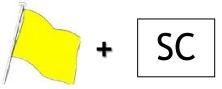




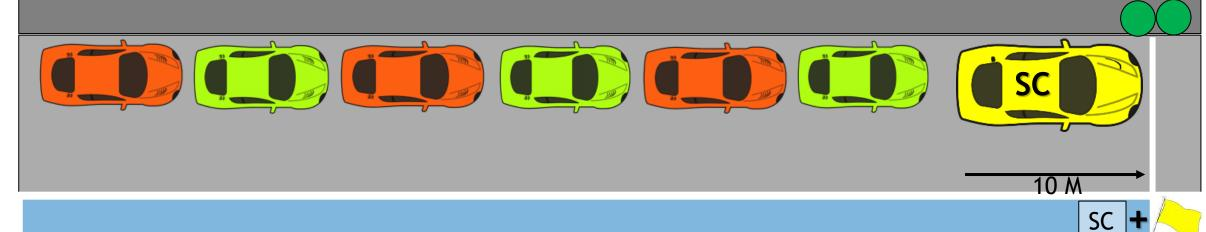




RESUME of THE RACE WITH SC



Feux sortie pit lane



box

box























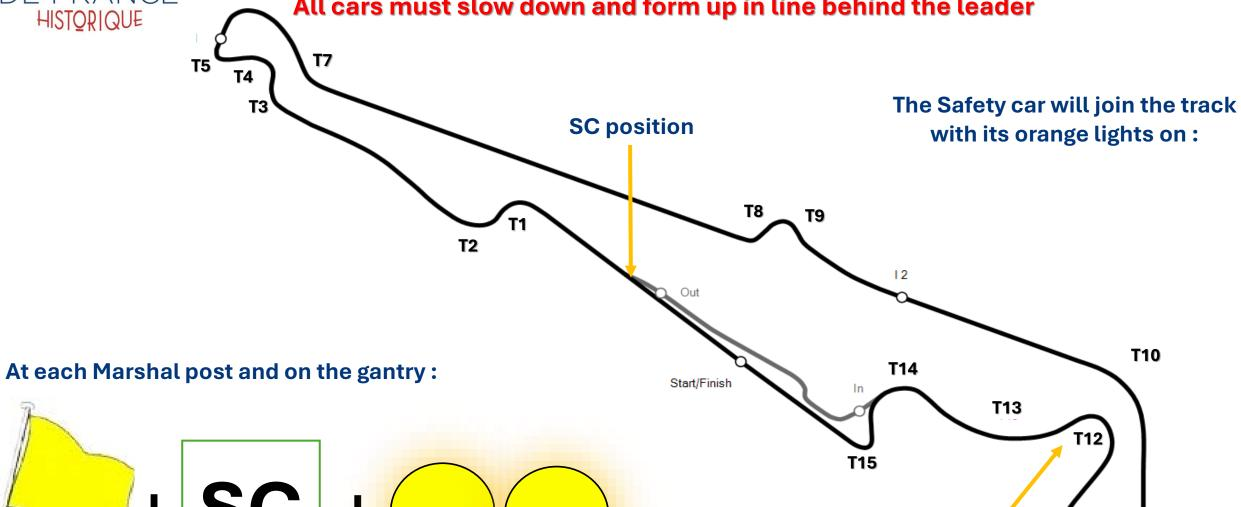


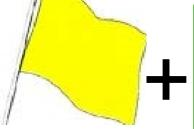




SAFETY CAR PROCEDURE

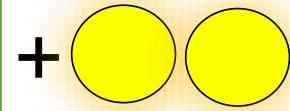
All cars must slow down and form up in line behind the leader







T6









1st lap SC position





















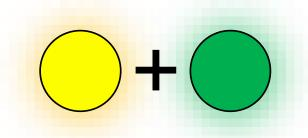


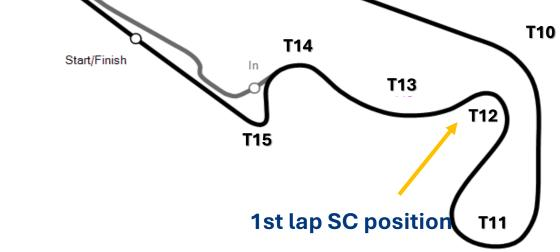
SAFETY CAR PROCEDURE

All cars must follow the SC everywhere it goes when its orange lights are on (escape road, pit lane...)

T4
T3
SC position
T1
T2
T1
T2
Start

You will be able to overtake the SC when its green lights will be on











T6

T5













T9



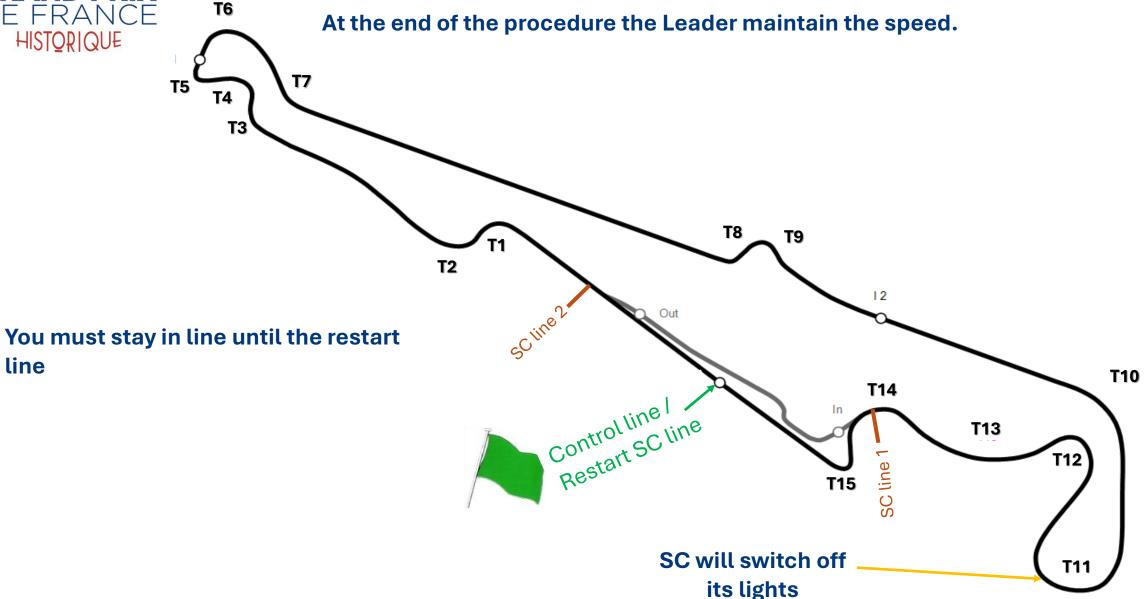






GRAND PRIX HISTORIQUE

SAFETY CAR PROCEDURE





line



























SC RESTART LINE



















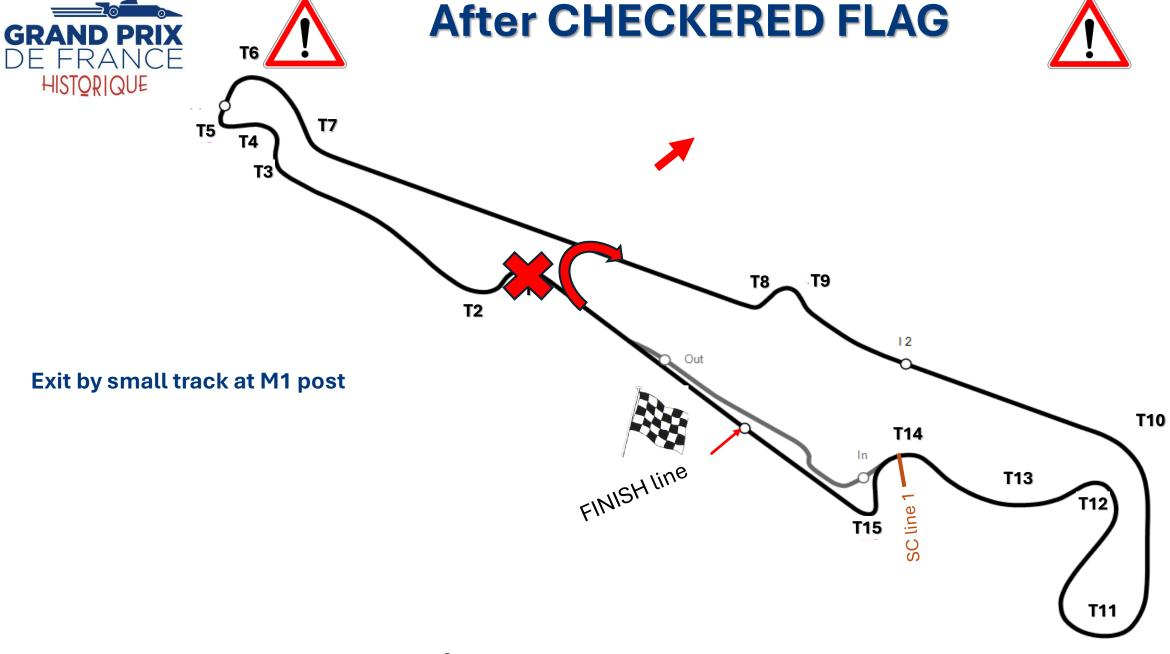
















































THANK YOU FOR YOUR ATTENTION & ENJOY YOUR RACE WEEK-END

Race Director

























